Meyer Burger Black

375 - 395 Wp

For maximum yields combined with outstanding design: Heterojunction high-performance solar module with SmartWire Connection Technology (SWCTTM).



Made in Germany. Designed in Switzerland.

Production and development according to the highest quality standards.



Highly profitable

More energy yield over the same area even on cloudy or hot days.



Extremely durable

Outstanding cell stability and high breakage resistance thanks to patented SmartWire Connection Technology.



Consistently sustainable

Regional value creation, made without lead and PFAS, produced using 100 % renewable energy.



Guaranteed reliability

Industry-leading 25-year product and performance warranty.



Extremely aesthetic

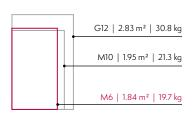
Elegant Swiss design suitable for all roof shapes and sophisticated architecture.



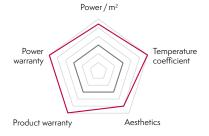
Extremely practical

Convenient handling, maximum layout flexibility and maximum system performance thanks to compact format.







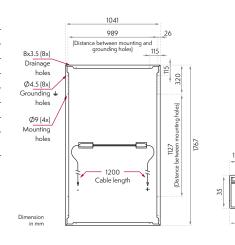






Mechanical specification

Dimensions [mm]	1767 x 1041 x 35
Weight [kg]	19.7
Front cover	Tempered solar glass, 3.2 mm, with anti-reflective surface
Back cover	Black water-barrier backsheet
Frame	Black anodized aluminum
Solar cell type	120 half-cells, mono n-Si, HJT with SWCT™
Junction boxes	3 diodes, IP68 rated in accordance with IEC 62790
Cable	PV cable 4 mm², 1.2 m length in accordance with EN 50618
Connectors	1: MC4; 2: MC4-Evo2; 3: UKT Energy PV-CO02; 4: TE Connectivity PV4-S1 in accordance with IEC 62852. IP68 rated only when connected



Packages







Delivery by container or truck. For truck freight, 0.78 loading meters per pallet and stacking factor 2 apply.







Electrical specification¹

Power class	Efficiency	Powe	er*	Short cire	cuit current	Open cir	cuit voltage	Current	at MPP	Voltage	e at MPP
	η	P _{max}	<		l _{sc}	,	V _{oc}	I,	прр	V	mpp
	[%]	[W]			[A]		[V]	[,	4]		V]
	STC ²	NMOT ³	STC	NMOT	STC	NMOT	STC	NMOT	STC	NMOT	STC
375	20.4	283	375	8.5	10.6	42.2	44.4	7.9	9.9	35.7	37.8
380	20.7	287	380	8.5	10.6	42.2	44.5	8.0	10.0	36.1	38.2
385	20.9	291	385	8.5	10.6	42.3	44.6	8.0	10.0	36.4	38.5
390	21.2	294	390	8.5	10.6	42.4	44.6	8.0	10.1	36.7	38.9
395	21.5	298	395	8.5	10.6	42.4	44.7	8.1	10.1	37.0	39.2

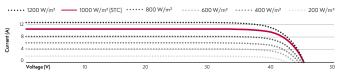
^{* (}Power tolerance -0 W/+5 W for STC)

Temperature coefficients

-			
Temperature coefficient of I _{sc}	α	[%/K]	+0.033
Temperature coefficient of V _{OC}	β	[%/K]	-0.234
Temperature coefficient of P _{MPP}	Υ	[%/K]	-0.259
Nominal Module Operating Temperature	NMOT ³	[°C]	44±2

The temperature coefficients stated are linear values.

I-V curves at different irradiations



Properties for system design

Max. system voltage	[V]	1000
Overcurrent protection rating	[A]	20
Max. test load $+/-$ (Safety factor for test load = 1.5)	[Pa]	6000/4000
Max. design load +/-	[Pa]	4000/2666
Safety class		П
Fire class (EN 13501-1 / EN 13501-5)		E/B _{ROOF} (†1)
Operation temperature	[°C]	-40 to +85

Meyer Burger warranty



Certificates

IEC 61215:2016, IEC 61730:2016, PID (IEC 62804), Salt Mist (IEC 61701), MCS 010 & MCS 005

Certification pending: Ammonia Resistance (IEC 62716), Dust & Sand (IEC 60068)

Test procedure according to IEC standard











¹Measurement according to IEC 60904-3, measurement tolerance: ±3% *5TC: Irradiance 1000 W/m², module temperature 25°C, AMLSG Spectrum *NMOT: Nominal Module Operating Temperature, with irradiance 800 W/m², AMLSG spectrum, ambient temperature 20°C

Notice: All data and specifications are preliminary and subject to change without notice. Visit us at meyerburger.com